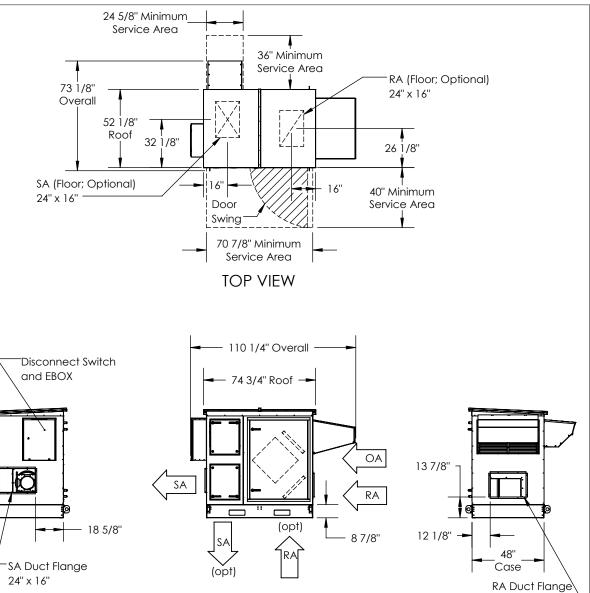
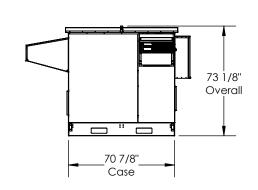
ABBREVIATIONS EA: Exhaust Air to outside OA: Outside Air intake RA: Room Air to be exhausted SA: Supply Air to inside

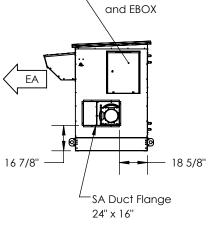
INSTALLATION ORIENTATION Unit must be installed in orientation shown.

NOTE 1. UNLESS OTHERWISE SPECIFIED, DIMENSIONS ARE ROUNDED TO THE NEAREST EIGHTH OF AN INCH.

- 2. SPECIFICATIONS MAY BE SUBJECT TO CHANGE WITHOUT NOTICE.
- 3. UNIT AND UNIT DOORS CANNOT BE MIRRORED.
- 4. FOR CURB DETAILS REFER TO CURB DRAWING.
- 5. FOR PROJECT SPECIFIC DRAWINGS REFER TO PROJECT SUBMITTAL.







LEFT VIEW FRONT VIEW

RIGHT VIEW

24" x 16"

Model: DN-2JRT ERV 1"

Drawing Type: Unit Dimension Version: DEC18

BACK VIEW

ERV Only No Coils, No Heat

